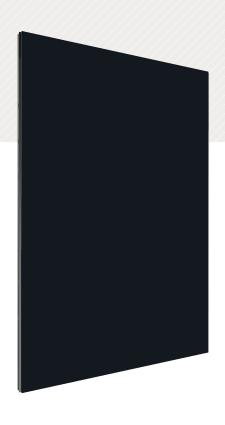


## First Solar Series 6

ADVANCED THIN FILM SOLAR TECHNOLOGY

**MODULE DATASHEET** 



### **HIGH-POWER PV MODULES**

First Solar Series 6 photovoltaic (PV) modules set the industry benchmark for reliable energy production, optimized design and environmental performance. The advanced design is optimized for every stage of your application, significantly reducing balance of system, shipping, and operating costs.



### PROVEN PERFORMANCE

- With superior temperature coefficient, spectral response and shading behavior, Series 6 modules generate up to 8% more energy per watt than conventional crystalline silicon solar modules
- Unlike crystalline silicon modules, First Solar's thin film technology does not experience the losses associated with LID and LeTID.
- Anti-reflective coated glass enhances energy production



### INNOVATIVE MODULE DESIGN

- Under-mount frame provides the cleaning and snowshedding benefits of a frameless module while protecting edges against breakage
- Innovative SpeedSlots combine the robustness of bottom mounting with the speed of top clamping while utilizing fewer fasteners to achieve the industry's fastest installation times and lowest mounting hardware costs
- Dual junction box design optimizes module-to-module connections and eliminates the need for wire management

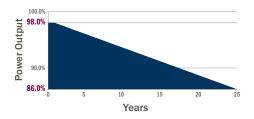
# 420-450 Watts Up to 18.2% Efficiency

### INDUSTRY-LEADING MODULE WARRANTY

98%

WARRANTY START POINT

0.5% WARRANTED ANNUAL DEGRADATION RATE



- 25-Year Linear Performance Warranty
- 12-Year Limited Product Warranty
- Industry's First and Only Cell Cracking Warranty



### **BEST IN-CLASS RELIABILITY & DURABILITY**

- Manufactured under one roof with 100% traceable QA/QC
- Independently tested and certified for reliable performance that exceeds IEC standards in high temperature, high humidity, extreme desert and coastal applications
- Inherently immune to and warranted against power loss from cell cracking
- · Durable glass/glass construction



### **BEST ENVIRONMENTAL PROFILE**

- Fastest energy payback time in the industry
- Carbon footprint that is 2.5X lower and a water footprint that is 3X lower than mono crystalline silicon panels on a life cycle basis
- Global PV module recycling services available through First Solar or customer-selected third-party

MODEL TYPES AND RATINGS AT STANDARD TEST CONDITIONS (1000W/m², AM 1.5, 25°C)²								
NOMINAL VALUES		FS-6420 FS-6420A	FS-6425 FS-6425A	FS-6430 FS-6430A	FS-6435 FS-6435A	FS-6440 FS-6440A	FS-6445 FS-6445A	FS-6450 FS-6450A
Nominal Power <sup>3</sup> (-0/+5%)	P <sub>MAX</sub> (W)	420	425	430	435	440	445	450
Efficiency (%)	%	17.0	17.2	17.4	17.6	17.8	18.0	18.2
Voltage at P <sub>MAX</sub>	V <sub>MAX</sub> (V)	180.4	181.5	182.6	183.6	184.7	185.7	186.8
Current at P <sub>MAX</sub>	I <sub>MAX</sub> (A)	2.33	2.34	2.36	2.37	2.38	2.40	2.41
Open Circuit Voltage	V <sub>OC</sub> (V)	218.5	218.9	219.2	219.6	220.0	220.4	221.1
Short Circuit Current	I <sub>SC</sub> (A)	2.54	2.54	2.54	2.55	2.55	2.56	2.57
Maximum System Voltage	V <sub>SYS</sub> (V)	1500 <sup>5</sup>						
Limiting Reverse Current	I <sub>R</sub> (A)	5.0						
Maximum Series Fuse	I <sub>CF</sub> (A)	5.0						
RATINGS AT NOMINAL OPERATING CELL TEMPERATURE OF 45°C (800W/m², 20°C air temperature, AM 1.5, 1m/s wind speed)²								

RATINGS AT NOMINAL OPERATING CELL TEMPERATURE OF 45°C (800W/m², 20°C air temperature, AM 1.5, 1m/s wind speed)²								
Nominal Power	P <sub>MAX</sub> (W)	317.2	320.9	324.7	328.5	332.4	336.0	339.9
Voltage at P <sub>MAX</sub>	V <sub>MAX</sub> (V)	168.7	169.8	170.9	172.0	173.1	174.1	175.2
Current at P <sub>MAX</sub>	I <sub>MAX</sub> (A)	1.88	1.89	1.90	1.91	1.92	1.93	1.94
Open Circuit Voltage	V <sub>OC</sub> (V)	206.3	206.6	207.0	207.3	207.7	208.0	208.8
Short Circuit Current	I <sub>SC</sub> (A)	2.04	2.05	2.05	2.06	2.06	2.06	2.07

TEMPERATURE CHARACTERISTICS						
Module Operating Temperature Range	(°C)	-40 to +85				
Temperature Coefficient of P <sub>MAX</sub>	T <sub>K</sub> (P <sub>MAX</sub> )	-0.32%/°C [Temperature Range: 25°C to 75°C]				
Temperature Coefficient of V <sub>oc</sub>	T <sub>K</sub> (V <sub>oc</sub> )	-0.28%/°C				
Temperature Coefficient of I <sub>sc</sub>	T <sub>K</sub> (I <sub>SC</sub> )	+0.04%/°C				

## CERTIFICATIONS AND TESTS 4 61215:2016 & 61730-1:2016<sup>5</sup>, CE 61701 Salt Mist Corrosion 60068-2-68 Dust and Sand Resistance

61730 1500V Listed

#### REGIONAL CERTIFICATIONS

### EXTENDED DURABILITY TESTS

ANSI/CAN/CSA-C450-18 Long-Term Sequential Thresher Test PID Resistant

### **QUALITY & EHS**

ISO 9001:2015 ISO 14001:2015

ISO 45001:2018

ISO 14064-3:2006

**EPEAT Silver Registered** 







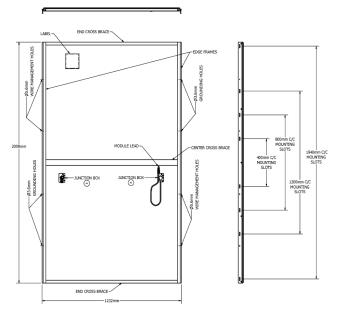




MECHANICAL DESCRIPTION			
Length	2009mm		
Width	1232mm		
Thickness	49mm		
Area	2.47m <sup>2</sup>		
Module Weight	34.5kg		
Leadwire <sup>6</sup>	2.5mm <sup>2</sup> , 720mm (+) & Bulkhead (-)		
Connectors	MC4-EVO 2 or TE Connectivity PV4-S		
Bypass Diode	N/A		
Cell Type	Thin film CdTe semiconductor, up to 264 cells		
Frame Material	Anodized Aluminum		
Front Glass	Heat strengthened		
Back Glass	Heat strengthened		
Encapsulation	Laminate material with edge seal		
Frame to Glass Adhesive	Silicone		
Load Rating <sup>7</sup>	2400Pa		

PACKAGING INFORMATION						
Modules Per Pack	27	Pack Dimensions (L x W x H)	2200 x 1300 x 1164mm (86 x 51 x 45.8in)			
Packs per 40' Container	18	Pack Weight	1032kg			

### **MECHANICAL DRAWING**



#### Install in portrait only

- Limited power output and product warranties subject to warranty terms and conditions
- All ratings ±10%, unless specified otherwise. Specifications are subject to change
- Measurement uncertainty applies
- Testing Certifications/Listings pending
- IEC 61730-1: 2016 Class II | ULC (Canada) 1703 1000V listed
- $^{\rm 6}$  Leadwire length from junction box exit to connector mating surface
- 1000Pa tentative design load rating for 1940mm mounting slots. Higher loads may be acceptable, subject

The information included in this Module Datasheet is subject to change without notice and is provided for informational purposes only. No contractual rights are established or should be inferred because of user's reliance on the information contained in this Module Datasheet. Please refer to the appropriate Module User Guide and Module Product Specification document for more detailed technical information regarding module performance, installation and use.

First Solar, the First Solar logo, and Series 6 are trademarks of First Solar, Inc., registered in the U.S. and other countries.